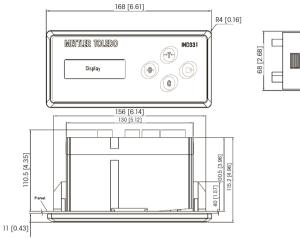
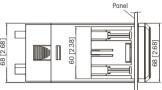
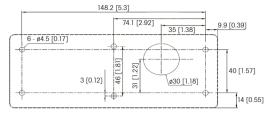
Dimensional Drawings in mm and [inches]

IND331, Panel-mount

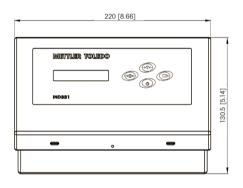


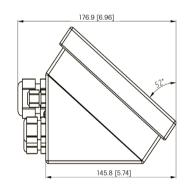


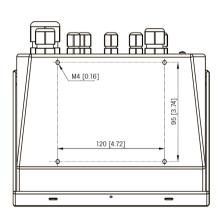


Template for IND331 panel mounting cut-outs

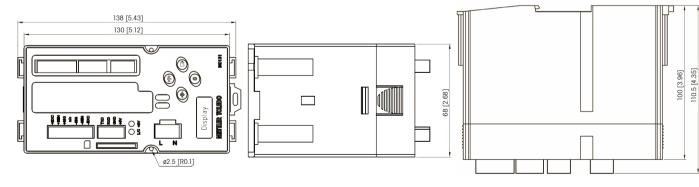
IND331, Harsh enclosure



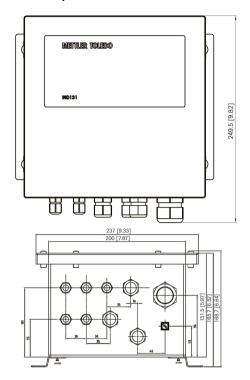


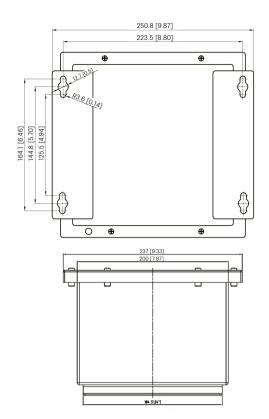


IND131, DIN-mount enclosure

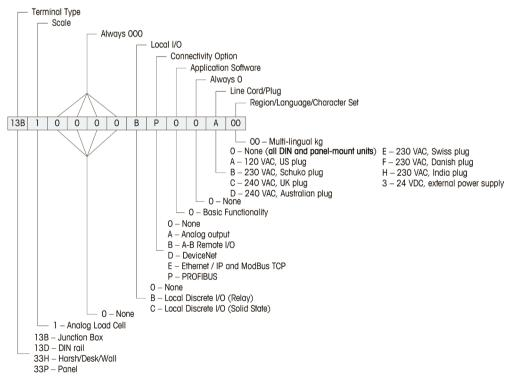


IND131, J-box enclosure





IND131/IND331 Model Identification



ServiceXXL Tailored Services

Worldwide Services

Our extensive service network is among the best in the world and ensures maximum availability and service life of your product.



Quality certificate ISO 9001 Environmental certificate ISO 14001

Subject to technical changes. ©01/2010 METTLER TOLEDO